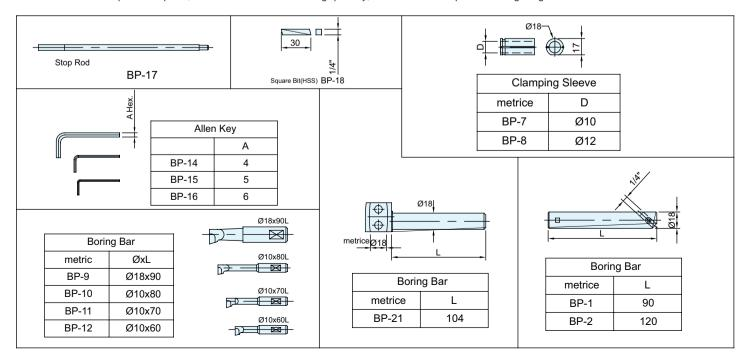
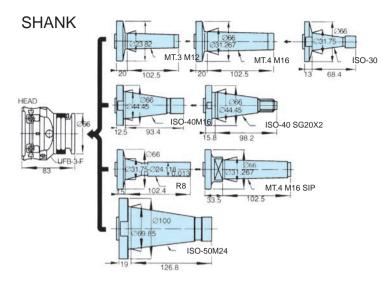


ACTUAL SIZE	OVERING BAR HOLE SIZE	BORING BAR HOLE SIZE	CENTER DIST BETWEEN HOLES.	CROSS HOLE DIA	OFFSET
78	100	18	23	18	15

It is construction with precision parts, freedom of selection feeding quantity, auto feed and stop. Processing range from 5mm to 250mm.



Interchangeable Shanks



Main part of the universal boring heads is the body(1), in which the tool slide (3) moves on dovetail guideways. The tool slide is provided with holes for accommodation of tools and tool holders(4). In boring holes or turning extenal cylindrical surfaces, the tool is adjusted with the aid of the graduated dial for fine setting of tool slide(5), one division of which means a change in diameter of bored hole by .0005".

On the types rapid adjustment of the tool slide(3) can be produced by rotating the graduated dial for quick adjustment of the tool slide(2).

During recessing, turning of front or rear facings or similar jobs calling for automatic transverse feed movement to the tool slide, the preselected feed movement to the tool slide is engaged with the aid of the engagement ring (6). After setting of tool, the automatic transverse feed movement to the tool slide is started by braking of the brake ring(7), by means of the handle(8).

The cluth(9) provides for tripping of the automatic feed movement when cutting resistance increases or when the trip dog is approached.

Mechanism of the boring heads has a lubrication circuit delivering oil from two lubricators to all friction surfaces.

All parts are hardened and working surfaces are ground.

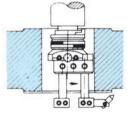




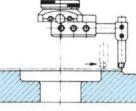




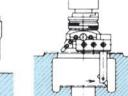
From inside inward



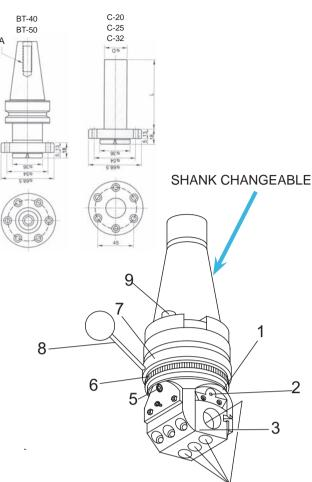
Facing of the reverse side by using boringbar holders contained in attachment.



Facing of large ø with long bor ingbar holden reinforced by rings and draw in screw



Facing in two areas with one boringbar and boringbar holder



SHANK FOR VBHU-				
MT-3	MT-4	MT-5		
NT-30	NT-40	NT-50		
R-8				
C-20	C25	C-32		
BT-40		BT-50		
	SK-40	SK-50		

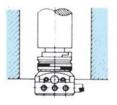




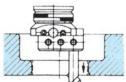


eriie

Boring with several



Because of the small construction of the facing and boring heads deep bores can be made. In this case the boring bit is fixed directly in the side.



Boring with long boringbar

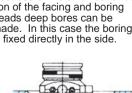
Facing with bit fixed directly in slide

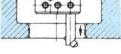






different bits from 5Ø -250mm





Boring and facing with short boringbar holder and a bor ingbar

